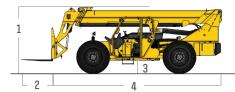
EXTENDO 1056×



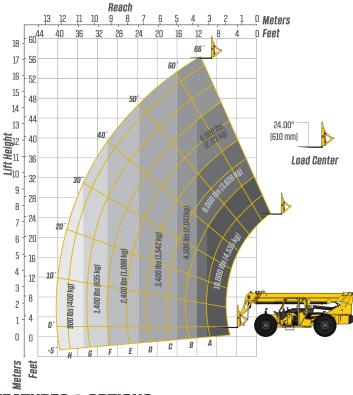


SPECIFICATIONS



DIMENSIONS	
1 Overall Height	8' 11" (272 cm) boom down
2 Fork Carriage	48" (122 cm) standard
3 Ground Clearance	18" (46 cm)
4 Overall Length	22' 11" (699 cm) to fork frame
Overall Width	8' 6" (259 cm)
Pallet Forks	2.25x4x48" standard
Approximate Operating Weight	27,500 lbs (12,474 kg)
ENGINE	
Model/Power	74 HP (55 kW) Cummins® Tier 4 turbo diesel with DOC muffler
Fuel Tank	30 gal. (114 L)
HYDRAULICS	
System	Pressure comp, axial piston pump
Features	Fully proportional functions, auxiliary boom tip hydraulics, quick disconnect for attachments
Controls	Single joystick, pilot operated
PERFORMANCE	
Max Load Capacity	10,000 lbs (4,536 kg)
Maximum Lift Height	56' (1,707 cm)
Landing Height	52' (1,585 cm)
Maximum Forward Reach	40' (1,219 cm) at 24" LC
Below Grade Reach	3' (92 cm)
Maximum Travel Speed	15.2 mph (24.5 km/h)
Turning Radius	14' 4" (437 cm)
Drawbar Pull (GVW)	26,250 lbs (11,907 kg)
Frame	20° of leveling (10° right and left), rear axle stabilization system
Transmission	Dana® VDT12000 Series, 3-speed Powershift, forward & reverse
Axles	Dana 212 Series: 4-wheel drive, 45% limited slip front differential
Steering	4 wheel, 2 wheel, and crab steer
Brakes	Oil-immersed inboard disc service brakes, integral front SAHR park brake
Tires	13.00 x 24, 16 ply, G2 tread air-fill standard
Boom	4-section, slide pad; automatic fork leveling without slave cylinder

LIFT PERFORMANCE



FEATURES & OPTIONS

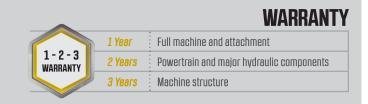
OPERATOR CAB		
Adjustable suspension seat with seat belt Single multifunction hydraulic joystick Analog/LCD gauge cluster	Split door design Flat, bolt-in glass Lockable storage area under seat	
AVAILABLE ATTACHMENTS		
Pallet, lumber or block forks Utility bucket Side tilt carriage (+/- 10°) Truss boom	Standard carriage Side-swing carriage (+/- 60°) Hydraulic fork positioning carriage	
OPTIONS		
Premium gauge cluster w/7" digital display Rear-view camera system High output LED lighting package Solid or foam filled tires Various tire tread options available Enclosed cab, HWD (A/C available)	117 HP Cummins diesel engine w/SCR & DEF 74 HP Deutz® diesel engine Sling hook Electrical to boom tip Bolt-on rear pintle hitch	

* Specifications are subject to change.



PETTIBONE, LLC 1100 Superior Avenue Baraga, MI 49908

P: 800.467.3884 info@gopettibone.com www.gopettibone.com



Copyright 2020 Pettibone, LLC All rights reserved. Pettibone, the Pettibone logo, and their related trademark designs and logotypes are trademarks and/or trade names of Pettibone, LLC. Cummins, Dana, Deutz and their related trademark designs and logotypes are trademarks and/or trade names of the respective companies.